

## What is an internship?

- An **educative** and formalized opportunity where students <u>gain hands-on work</u> experience in a specific industry or job type from a company or organization
- A good internship should be an ongoing learning & <u>mentorship</u> experience



\* interns **are not there** to be free labor or add to the company's bottom line

### Why should I get one?

- Entry-level positions are competitive, a degree alone does not always land one a job
- What employers say:
  - 95.7% of employers report that having work experience does factor into their hiring decisions
  - 64.2% prefer to hire candidates with relevant work experience
- What helps sets you apart? An internship!

## What do does one gain?



Consider what you want to get out of an internship experience:

- Apply what you'll learn in class to the real world
- Explore a specific career pathway
- Build important skills
- Connect with others and network
- Become competitive for an industry or grad school
- Try out an industry/job & see how it fits

## What do does one gain? **EXPERIENCE!!!!**



Consider what you want to get out of an internship experience:

- Apply what you'll learn in class to the real world
- Explore a specific career pathway
- Build important skills
- Connect with others and network
- Become competitive for an industry or grad school
- Try out an industry/job & see how it fits

# Important things to know

#### How to prepare

## **Internship Tips**



- Many different types of internships paid/unpaid, for credit/or not, part vs full-time, in-person vs remote, etc.
- Narrow down what you're looking for
- Not all internship opportunities are created equal
- Plan ahead certain industries search for summer interns EARLY
- · Positions are available year 'round
- It's NEVER too early to start looking
- They are an INVESTMENT in your future!

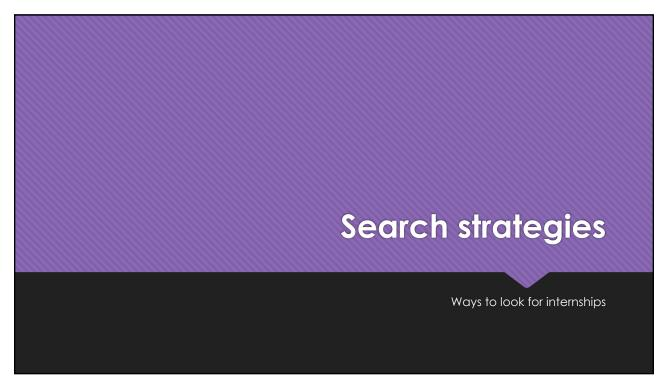
## What do I need to prepare?

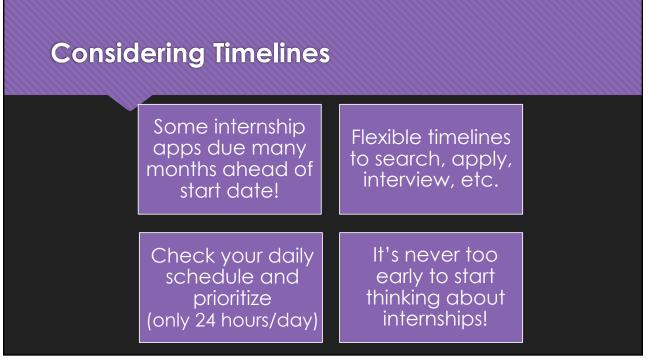
## Shape Up Your Application Documents!

- Resume and cover letter
- Target documents with relevant info/experience
- Accomplishments
- Extra set of eyes
- Use Resources to critique
- Consider creating a LinkedIn account or private webpage

#### UCSB's Career Services Can Help!

- **Document Review** upload your resume and/or cover letter
  - <u>https://career.ucsb.edu/students</u> <u>#document-review</u>
- resume+ Workshops
  - Check Handshake for available times!
- Resume & Cover Letter Workshops
- UCSB Career Manual
  - <u>https://career.ucsb.edu/print-resources</u>





11

## **Starting Your Search**

#### **Assessing Self**

Consider your interests, personality, skills, values, strengths and goals

#### Wants & Needs

Type of position wanted? Qualifications necessary?

#### **Narrowing Your Search**

- Specific Industries/Companies
- Public vs. Private orgs.
- Location & Dates available

#### Do Your Research!

- Conduct informational interviews
- Job shadow if possible



## Search Tools (Internet is your friend):

- Environmental Studies Listserv (ESmail)
- List of Local Env. Orgs on ES Website
- <u>UCSB's Handshake</u> (campus job board)
- Faculty and Guest Speakers in class
- Online General Job Boards
  - Indeed.com
  - LinkedIn
  - Idealist.org
  - Glassdoor.com
  - Careerbuilder.com
  - WayUp.com

#### Tips for Efficient Searching:

- Filter by location
- Filter by experience level
- Diversify search terms used
- Use advanced search options
- Set up search agents
- Continue to refine your search as you learn new info!

### Go Directly to Employers



- Career Fairs check Handshake!
- Employer info sessions
- Career Panels/Mixers
- Visit Employer Websites
- Guest speakers in class
- Cold call or email!
- Attend environmental events
- THE INTERNET IS YOUR FRIEND (key word searches)
- \* Many of these can be done in-person or virtually

## #1 Network! Network! Network! Network!

#### Networking is scary - why should I bother?

- Recent estimates indicate that 60% of jobs are found through networking
- Many jobs are found on the "hidden job market" – term to describe when jobs aren't posted online or advertised, but found through word-of-mouth

#### It's easier than you think to get started!

- Relatives, Friends, Friends' Relatives, Professors, Staff, Student Org Members, Alumni
- Professional orgs, Employers of Interest, LinkedIn, List serves, Informational Interviews
- "I am a student......"
- Career Services can help give you the tools to succeed!

Tools for Success: Be Professional When Talking to Potential Employers

- Dress the part even on Zoom!
- Promptness & reliability matter
- Enthusiasm and eagerness to learn
- Project a positive/confident attitude
- Consider proper language/edict in all communications
- Follow-up & write thank-you's



### Consider other possibilities

## UCSB students have MANY options for adding to their experience besides internships:

- Find a local or on-campus job
- Get involved in research with faculty or graduate students
- Study Abroad (EAP), field studies, etc.
- Volunteer locally (or virtually!)
- Join a campus organization or group
- Attend free online trainings/courses



## **UCSB** Career Services:

Career.ucsb.edu careerhelp@sa.ucsb.edu

Document Review for Resumes/Cover Letters: https://career.ucsb.edu/students#document-review

Peer Drop-in Advising: https://career.ucsb.edu/students#career-advising

# Env. Studies Internship Program

- > Largest & oldest Dept. Internship Program @ UCSB
- > Alumni say it's one of the most beneficial courses they took at UCSB!
- > Can be local or not (state, USA, international)
- > Earn Academic Credit: ENVS 192 (F, W, S & Summer)

### **Requirements for ENVS 192**:

- min Soph. standing min 2.75 gpa
- ES major (major and gpa can be waived)
- Earn 1-12 units (30 hours per unit) 4 max to ES
- Pass/No Pass only
- Offered every quarter & can be repeated

## Download Internship Handbook -Part 1 & Syllabus

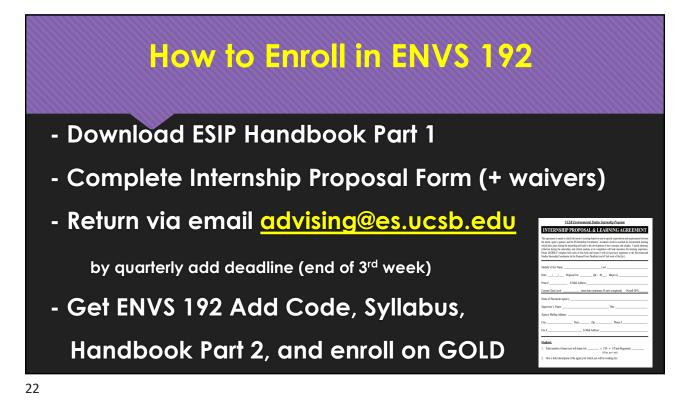
Environmental Studies Internship

PROGRAM HANDBOOK - PART 1

### Don't have to enroll in ENVS 192!

- If you do, internship must:
- Be environmental & w/professional organization
- Have a dedicated supervisor/mentor
- Work within the academic quarter (+ summer)

# www.es.ucsb.edu/internships



Five simple "assignments" to pass:

- 1. Complete hours 2. Keep a journal
- 3. Attend mid-quarter meeting + Question Set
- 4. Complete Agency and Intern Evaluations
- 5. Final Question Set

# www.es.ucsb.edu/internships

